

Fall Activities

Enjoy the fall season with your little one!

Included you'll find games, craft templates, seating cards, and stationery. Print on cardstock for more durability.

Graphics are provided by: http://www.thegraphicsshoppeclub.com

Visit us online at: http://www.Sonbeams.com





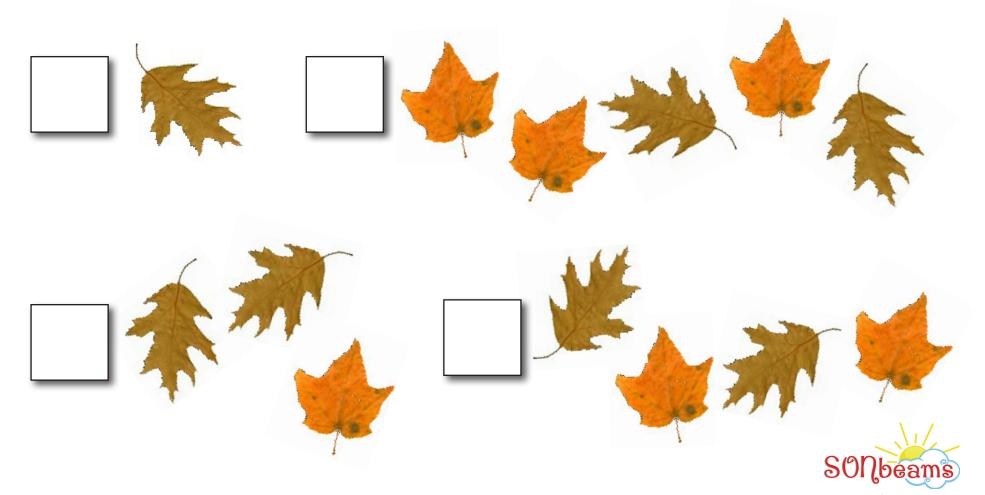






Scavenger Hunt

Find and create the following leaf patterns below:





Recipe
Ingredients:
Directions:



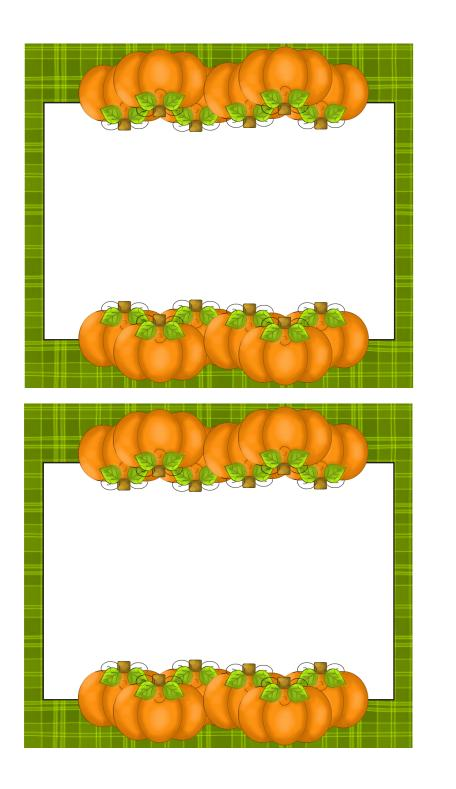
Fall Seating Cards

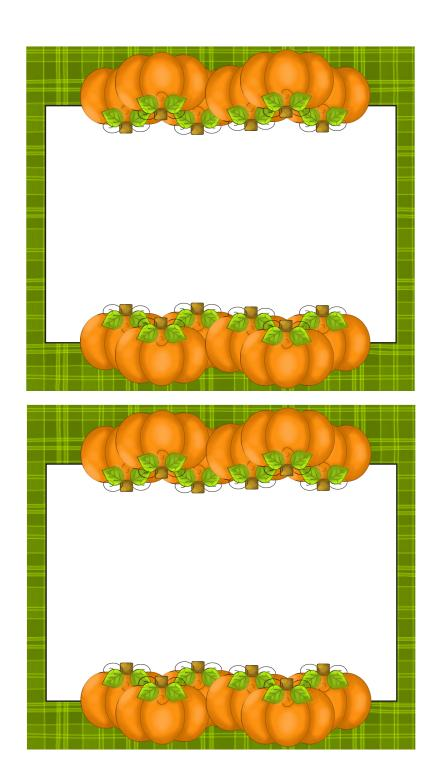
To create your own fall seating cards, simply print the following page on cardstock, cut out each card, and then fold in half.


The card is now ready to have your child write in the name of each person that will be seated at your table!











Directions:

Color or paint the pumpkin. Cut and then glitter the curly stems.


Glue onto the front of a brown paper bag for a utensil holder or gift bag.



Directions:

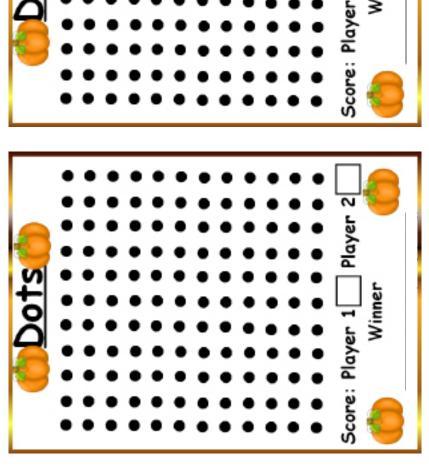
Color or paint the pumpkin. Cut and then glitter the curly stems.

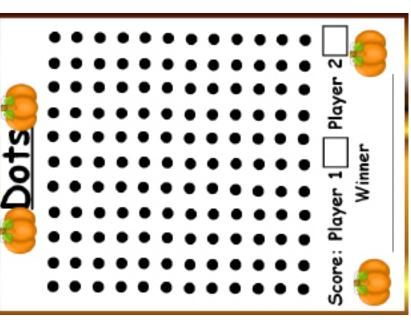
Glue onto the front of a brown paper bag for a utensil holder or gift bag.

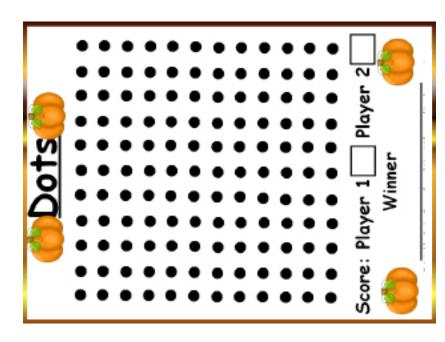


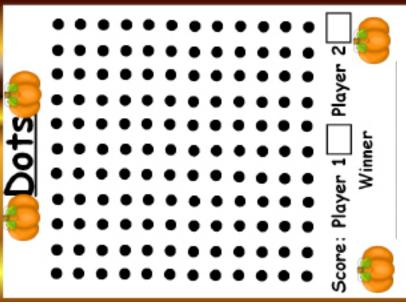















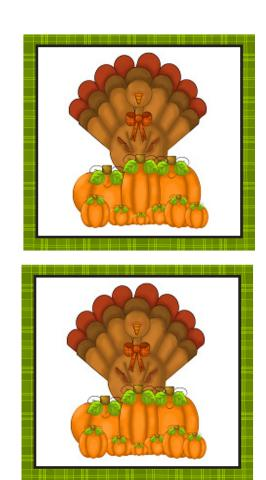












Play a fun game of Memory Match - Fall Style!

Print extra copies on cardstock for additional game pieces.




For the game tiles on the following page, print as many copies as you need for your game.

Options:

- 1) Write capital and lowercase letters on the pumpkins. Cut and find matching pairs.
- 2) Write numbers and number words, cut, then match pairs together.





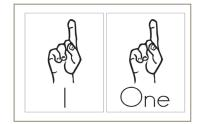




Like What You See?

Then visit us online to see more of what we have to offer!

http://www.Sonbeams.com



Bible Memory Products, Character Training, Homeschool Preschool and more...



















Grab up some GREAT deals at our Black Friday through Cyber Monday Sale in the upcoming days!



